

Washington Health Benefit Exchange

Joint Select Committee on Health Care Oversight November 18, 2014

> Richard Onizuka, CEO Pam MacEwan, Chief of Staff

Today's Agenda

- Open Enrollment Year Two
- Progress Addressing Issues
 - Customer Issues Payment and Invoice
 - Carrier Roadmap
- Premium Aggregation



Open Enrollment 1 (OE1) - Highlights

- Exchange Enrollment (Oct 1.-Mar. 31)
 - QHP: projected 133,000; actual: 164,062
 - Medicaid: projected new 136,222; actual: 285,275
- Federal Subsidies obtained through Exchange
 - \$300 million to help pay for premiums
 - \$50 million to reduce the cost of hospital and provider visits
- Premium Revenue
 - Exchange marketplace has generated \$523 million in QHP premiums
- Decreased Uninsured Rate
 - 4th largest drop in rate of uninsurance nationwide
 - 30% drop in charity care in WA (nearly \$154 million)



OE2 Readiness

Preparation for November 15th

- IT system readiness
- Call Center
- Customer Assistance
- Marketing and Outreach
- Washington Healthplanfinder Business (SHOP)
- Quality monitoring of system issues

Go Live

- Quality monitoring identified day one issues with HPF, DSHS
- Overnight fix implemented, operational day two
- Continue quality monitoring, system load



Payments & Invoicing Update

Top Customer Issues

Submitted Payment, Not Sent to Carrier

Actions Taken

- Increased frequency of carrier payments
- Implemented automated functionality to assist in account reviews
- Increased staffing to address customers negatively impacted

Results

1% QHP enrollees (~1500) impacted/using work-around since Oct. 1

Next Steps

- Modular data solution to improve payment process
- Continuing to reconcile carrier metrics

Incorrect Invoice

Actions Taken

- Continuing to monitor for new and existing errors
- Data fixes deployed on a daily basis
- Code fixes to correct errors were deployed in November 2 release

Results

4% QHP enrollees (~6,000) impacted/using work-around

Next Steps

Code fix Nov. 19; correct existing invoice errors by Dec. 20



Premium Aggregation

- Why Premium Aggregation?
 - One stop shopping for customers
 - Relationship to Exchange
 - Emphasizes market place over single carrier
 - Consolidates data and enrollment information
- Initial regulatory environment assumed APTC payments would come to the Exchange
- HBE considered multiple viewpoints and made an open transparent decision with carrier support
- Federal requirement for SHOP



Premium Aggregation Landscape

- Most Exchanges do not aggregate premiums
 - Federal Exchange does not
 - Only Rhode Island, Vermont, and Massachusetts aggregate premiums
 - All Exchanges aggregate premiums for SHOP
- Most carriers would prefer to perform this function
 - Some prefer this under any circumstances
 - Some would prefer Exchange handle this function if process could be greatly improved
 - A few are not currently capable of performing these functions



Timing and Decision Making

- The Exchange must be fully capable of accurate timely transfer of enrollment data to carriers
- The Exchange must continue to implement improvements to the current system to improve functioning during OE2
- Any change would take until next open enrollment
- Cambria is considering costs and benefits, impacts on consumers, and change management impacts
- The Exchange Board will review the Cambria analysis in December and plans to make a final decision in February
- Premium Aggregation would have a budget impact, but not until 2016



General Resources

www.wahealthplanfinder.org

www.wahbexchange.org

1-855-WAFINDER (1-855-923-4633)

TTY/TTD for Deaf: 1-855-627-9604

info@wahbexchange.org





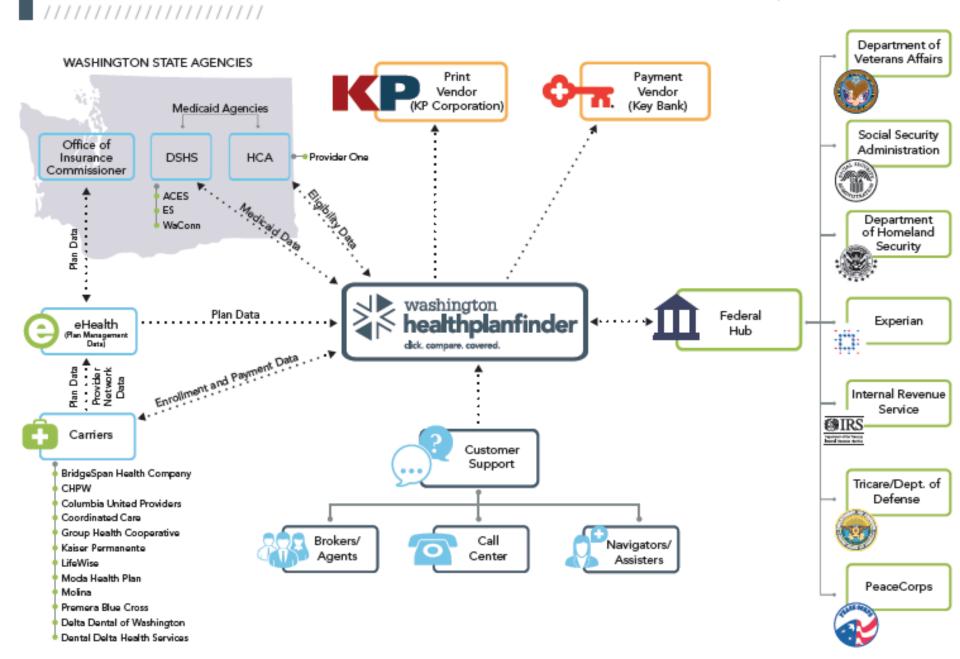


Appendix

Washington Healthplantinder

-HEALTHPLANFINDER SYSTEM INTERFACES

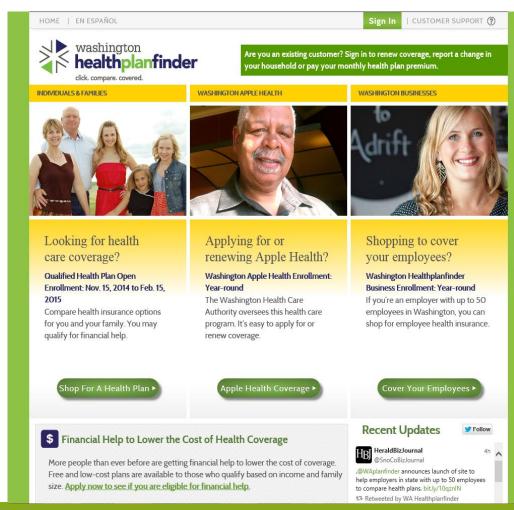




Real People, Real Stories

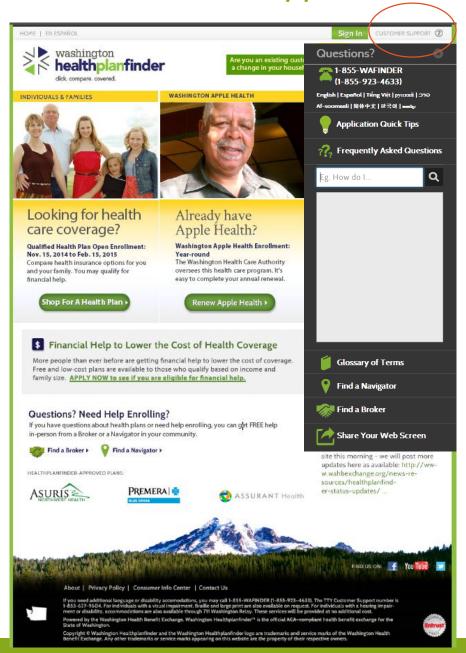
The new *Healthplanfinder* homepage features personal, customer stories of those who were positively impacted by health care reform, including:

- Becky and Todd from St. John "With Financial help, out family's monthly premiums fell from \$2,400 to \$306.
 Now, we can help our children pay for college."
- Reverend Don from Seattle "Uninsured and diagnosed with brain tumors, I was concerned about getting the right care. Now I don't have to worry. I found a free health plan."
- Tiffany, the owner of the Adrift Hotel in Long Beach - "We've always wanted to offer health benefits to our employees. The small business tax credits made it possible."





Customer Support





Operational Requirements

Required

- Streamlined application & eligibility determination
- Call center
- Navigator program
- Plan certification
- Pediatric dental
- Consumer survey
- Consumer rating system
- State Audit
- Appeals Program
- SHOP/WA HPF Business
- Printing for required notices
- Translation/Interpreter services
- Data reporting to federal government
- Reconciliation of enrollment information with carriers

Not Required

- Outreach and marketing
- Specialized broker support
- Post-eligibility referrals to WaConn (classic Medicaid, etc.)
- Consumer decision/shopping tools (plan display features, etc.)
- Provider directory
- Adult dental
- Premium aggregation and invoicing



Exchange Federal Grant Funding

Washington Health Benefit Exchange has received several federal grants to design, develop and implement Healthplanfinder

Funds received may not be used for ongoing operations or maintenance of the Exchange

Funded activities must be completed in 2015



Exchange Federal Grant Funding Summary

Year Awarded	Grant	Funding Description	Amount	Amount Remaining	Project Period
2010	State Planning Grant	To develop an Implementation Plan for a state-governed and administered health insurance exchange.	\$1M	\$0	Closed
2011	Level 1A	To build a comprehensive operational plan, develop policy options, and begin design of an IT system to facilitate critical exchange functions.	\$23M	\$0	Closed
2012/2013	Level 2	To design, develop, implement and support initial operations of Washington Healthplanfinder.	\$157M	\$11M*	May 2012 – Dec. 2015*
2013	Level 1B	To further design, develop and implement Washington Healthplanfinder.	\$96M	\$33M*	Jan. 2014 – Dec. 2015*
2014	Level 1C	To achieve stability in Healthplanfinder, add functionality that supports and improves upon customer service, and help to establish a sustainable exchange.	\$43M*	N/A	Jan. 2015 – Dec. 2015*

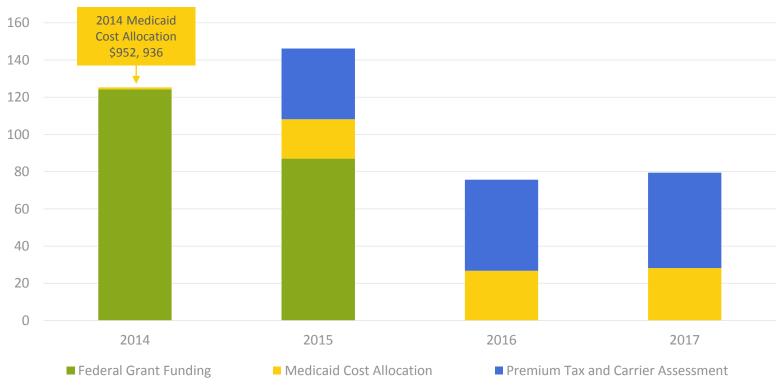
^{*}Pending - Request for no-cost extension, and grant application have been submitted to CCIIO

Total amounts do not include additional funds provided through Medicaid cost-allocation.



Additional information for WAHBE's Federal Grant Funding is available at the corporate website: http://wahbexchange.org/about-us/what-exchange/grants-federal-guidance/

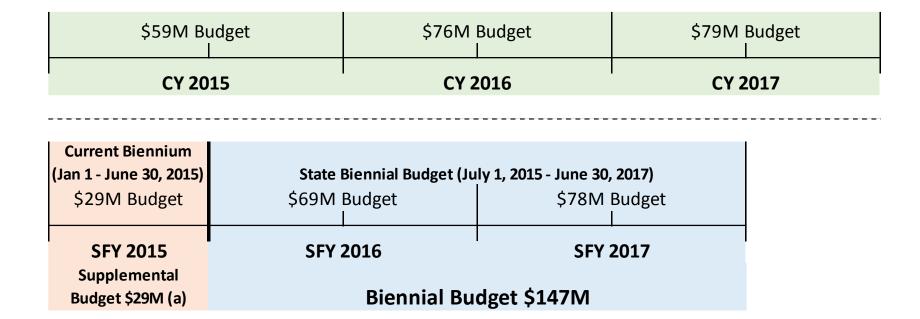
Projected Federal Offset - as of November 2014



Projected Spending	CY 2014	CY 2015	CY 2016	CY 2017
Federal Grants	\$124.3M	\$87M	\$0	\$0
Medicaid Cost Allocation	\$952,936 (Potentially receive additional \$950,000)	\$21.2M	\$26.8M	\$28.2M
Premium Tax and Carrier Assessment (\$4.19/0.33)	\$0	\$38M	\$48.9	\$51.3M
Projected Total	\$125.3M	\$146.2M	\$75.7M	\$79.4M



Exchange Budget Request - Overview



(a) HBE appropriation was \$20M for Jan 1 - June 30, 2015 (6 mos) - seek \$9M increase



Exchange Budget Request – Overview

Biennial Budget Request of \$147M

- Requesting authority to spend revenue generated from premium assessment, carrier assessment, and Medicaid cost-allocation (\$137M for biennium)
- Requesting authority to raise and spend an additional \$10M for the biennium

Supplemental Budget Request of \$29M

 Requesting authority to spend an additional \$9M for the first 6 months of 2015

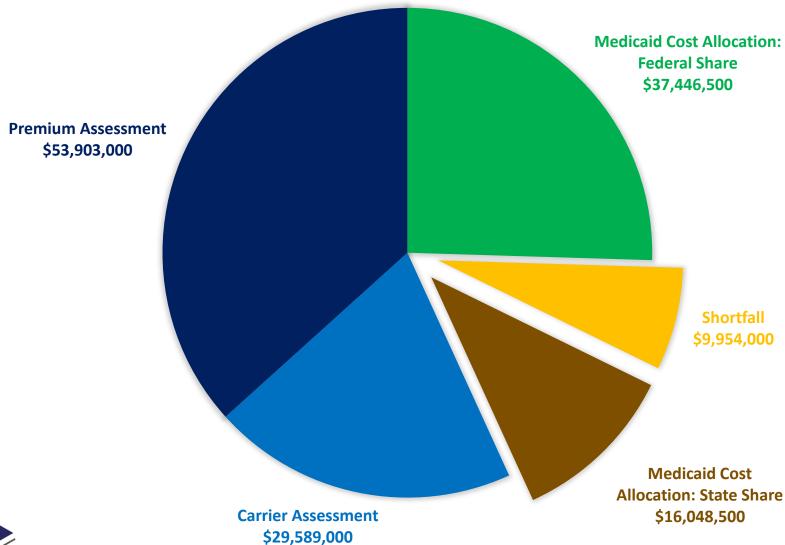


Proposed Revenue Sources: SFY 2016-2017

<u>Biennial Req</u> u	<u>est</u>	Reimbursement for Medicaid Services	<u>Premium Tax</u>	<u>Carrier</u> <u>Assessment</u> (\$4.19 PMPM)	Additional Funding Needed
\$69,174,000	SFY16	\$25,183,000	\$23,753,000	\$13,349,000	\$6,889,000
\$77,767,000	SFY17	\$28,312,000	\$30,150,000	\$16,240,000	\$3,065,000
\$146,941,000	TOTAL	\$53,495,000	\$53,903,000	\$29,589,000	\$9,954,000



Proposed Revenue Sources: SFY 2016-2017 (assumes \$147M)





SFY 2016-2017 HBE BUDGET OVERVIEW (\$000'S)

Deliverable Types	Breakout	Contractor	SFY 2016-2017
System Enhancements			\$45,968
- Healthplanfinder	\$36,995	Deloitte	
- Eligibility Services	2,718	DSHS/ESA	
- Other O&M License Fees	6,255	Various	
Call Center and Other Operational Services			\$41,255
- Customer Service Center	\$30,624	Faneuil	
- Print Services	8,442	KP Corp	
- Other Operational & Consulting Services	2,189	Various	
Marketing, Outreach and IPAs		Various	\$12,686
SHOP Services		Various	\$459
Financial, Policy, Exec and Legal Consulting			\$3,904
- Auditing/Accounting Services/Other	\$3,014	Various	
- Executive and Policy Services	469	Various	
- Legal Services	420		
Other Costs			\$42,669
- Salaries and Benefits (145 FTE)	\$31,920		
- Rent, Utilities, etc.	2,275		
- Equipment, Travel, etc.	8,474		
	Total Request		\$146,941



SFY 2016-2017 IT BUDGET DETAIL (\$000'S)

Deliverable Types	Breakout	Contractor	SFY 2016-2017
IT Operations and Enhancements			\$45,968
- Operations and Maintenance	\$14,636	Deloitte	
- HPF Support License Fee	3,195	Deloitte	
- HPF Releases/Enhancements	19,163	Deloitte	
- Eligibility License Fee	2,718	DSHS/ESA	
- Waiting Room Page	201	Akamai Tech	
 Plan Management/Provider Directory License Fee 	3,437	eHealth	
- HPF Platform License Fee	2,300	Oracle	
- Professional Services/Support License Fee	317	Microsoft	
Other Costs			\$12,171
- Salaries and Benefits (43 FTE)	\$10,777		
- Rent, Utilities, etc.	670		
- Equipment, Travel, etc.	724		
		Total	\$58,139



SFY 2016-2017 OPERATIONS BUDGET DETAIL (\$000'S)

Deliverable Types	Breakout	Contractor	SFY 2016-2017
Call Center and Other Operational Services			\$41,255
- Customer Service Center	\$30,624	Faneuil	
- Print Services	8,442	KP Corp	
- Document Management System	1,612	HCA	
- Translation	577	LinguaLinx, Inc	
Other Costs			\$7,407
- Salaries and Benefits (34 FTE)	\$6,304		
- Rent, Utilities, etc.	530		
- Equipment, Travel, etc.	573		
		Total	\$48,662



SFY 2016-2017 COMMUNICATIONS BUDGET DETAIL (\$000'S)

Deliverable Types	Breakout	Contractor	SFY 2016-2017
Marketing and Outreach			
- Media Buy - Exchange Marketing		GMMB	\$6,304
Contracts			
- IPA/Navigators		Various	\$6,382
Other Costs			\$3,872
- Salaries and Benefits (17 FTE)	\$3,322		
- Rent, Utilities, etc.	265		
- Equipment, Travel, etc.	285		
		Total	\$16,558



SFY 2016-2017 FINANCE & ADMIN BUDGET DETAIL (\$000'S)

Deliverable Types	Breakout	Contractor	SFY 2016-2017
Financial and Audit Services			\$3,014
- External Audit - A-133	\$627	Moss Adams	
- Carrier Assessment Invoicing	209	BMI	
- Legislative Mandated Performance Audit	1,537	State Auditor's Office	
- Financial System O&M	418	TBD	
- Other	223		
Other Costs			\$10,961
- Salaries and Benefits (22 FTE)	\$4,231		
- Rent, Utilities, etc.	343		
- Equipment, Travel, etc.	6,387		
		Total	\$13,975



SFY 2016-2017 POLICY BUDGET DETAIL (\$000'S)

Deliverable Types	Breakout	Contractor	SFY 2016-2017
Consulting			\$330
- Actuarial	\$105	Milliman	
- Consumer Rating System	105	TBD	
- Quality Assurance	14	NCQA	
- Consumer Survey	105	TBD	
Other Costs			\$2,615
- Salaries and Benefits (10 FTE)	\$2,291		
- Rent, Utilities, etc.	155		
- Equipment, Travel, etc.	169		
		Total	\$2,945



SFY 2016-2017 SHOP BUDGET DETAIL (\$000'S)

Deliverable Types	Breakout	Contractor	SFY 2016-2017
Consulting			\$459
- Agent/Broker CSR	\$306	Ciber	
- Agent/Broker CSR	153	Teksystems	
Other Costs			\$2,417
- Salaries and Benefits (9 FTE)	\$2,126		
- Rent, Utilities, etc.	140		
- Equipment, Travel, etc.	151		
		Total	\$2,876



SFY 2016-2017 LEGAL BUDGET DETAIL (\$000'S)

Deliverable Types	Breakout	Contractor	SFY 2016-2017
Legal Services			\$420
- Presiding Officers (4)	\$211	Various	
- Attorney General's Office	105	AGO	
- Outside Legal Counsel	105	TBD	
Other Costs			\$1,631
- Salaries and Benefits (7 FTE)	\$1,404		
- Rent, Utilities, etc.	109		
- Equipment, Travel, etc.	118		
		Total	\$2,051



SFY 2016-2017 EXECUTIVE OFFICE BUDGET DETAIL (\$000'S)

Deliverable Types	Breakout	Contractor	SFY 2016-2017
Consulting			
- Executive Consulting	\$139 T	BD	\$139
Other Costs			\$1,595
- Salaries and Benefits (4 FTE)	\$1,465		
- Rent, Utilities, etc.	63		
- Equipment, Travel, etc.	67		
		Total	\$1,734

